## <u>ASSEMBLY INTRUCTION</u> ITEM # CN5418 SAINT PETE CASANOVA SERVER SIZE: 18"Wx 36"Dx 54"H

## Thanks for your purchasing this quality product ASSEMBLY TIPS:

- 1. Remove hardware from box and sort by side
- 2. Please check to see that all hardwware and parts are present priorstart of assembly
- 3. Please follow attached instructions in the same sequence as numbered to asurre fast & easy assembly

### Warning !

- Don't attempt to repair or modify parts that are broken or defective. Please contact the store immediately.
   This product is for home use only and not intened for commercial establishment.
  - HARDWARE LIST




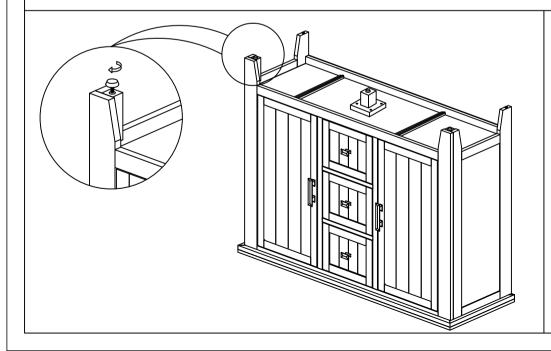
#### CARE & MAINTENANCE:

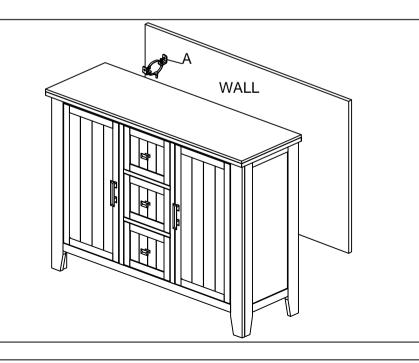
\*The touch of the soft cloth is all the maintenance your wood pieces will ever need. \*Never use harsh chemicals or abrasive cleaner as they could marks or destroy finish.

#### IMPORTANT NOTE:

\* Place all wooden parts on a clean and smooth surface such as a rug or carpet to avoid the parts from being scratched.
\* Before you begin. Kindly follow the assembly instructions step by step.







# AMERICAN LIFESTYLES

FINE FURNITURE